## **PMEX UPDATE**



oiL	WTI	MENTO		SELL	
	VVII	RISK	Entry	Stoploss	Take Profit
	72.20	-0.17%	73.44 - 72.89	74.08	71.76 - 71.36

The scrip is trading below its 200 DMA. The RSI resides at 38.

		HEELE		SELL		
100 100 100 100 100 100 100 100 100 100	GOLD	RISK	Entry	Stoploss	Take Profit	
FRECOLD	2,041.00	0.23%	2048 - 2047	2.054.8	2031 - 2025	I

2048 - 2047

The scrip is trading above its 200 DMA. The RSI resides at 70.

DREDIT	PLATINI	IN A		SELL	
DREDIT SUISSE 1 OZ PLATINUM	PLATIN	RISK	Entry	Stoploss	Take Profit
0.00000	906.9	0.22%	913.65 - 909.8	915.58	900.92 - 897.55

The scrip is trading above its 50 DMA. The RSI resides at 58.

	COPPER	MESTA	Sell				
夏	COPPER	RISK	Entry	Stoploss	Take Profit		
	3.81	0.73%	3.8335 - 3.8284	3.86	3.7956 - 3.77		

The scrip is trading below its 200 DMA. The RSI resides at 63.

	DOW	Manta	BUY				
		DOW	RISK	Entry	Stoploss	Take Profit	
		36,257	0.19%	36086 - 36170	35,967	36311 - 36350	

The index is trading above its 50 DMA. The RSI resides at 71.

	RRFNT	663108		SELL	
oiL	DKENI	RISK	Entry	Stoploss	Take Profit
	77.15	-0.06%	78.41 - 77.94	79.03	76.94 - 76.6

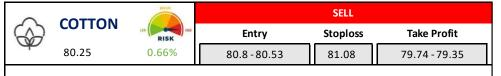
The scrip is trading below its 200 DMA. The RSI resides at 40.

1	GAS	HEREN		SELL	
	GAS	RISK	Entry	Stoploss	Take Profit
	2.69	-0.26%	2.761 - 2.729	2.81	2.65 - 2.63

The scrip is trading above its 50 MA (4-hourly). The RSI resides at 41.


SILVER		SELL	
BEST FINE	Entry	Stoploss	Take Profit
24.63 0.33%	24.878 - 24.741	25.06	24.38 - 24.25

The scrip is trading above its 200 DMA. The RSI resides at 70.



The scrip is trading below its 200DMA. The RSI resides at 44.

The index is trading above its 50 DMA. The RSI resides at 68.



\* The risk meter is the graphical representation of the probability of the success of the trading signal.

2,054.8

2031 - 2025

Abbasi and Company (Private) Limited

## PMEX UPDATE





The index is trading above its 50 MA (4-hourly). The RSI resides at 68.

EUR-USD	913109		SELL				
EUK-USD	RISK	Entry	Stoploss	Take Profit			
1.0800	0.05%	1.0813 - 1.0806	1.0842	1.0778 - 1.0773			
	<u> </u>			•			

The scrip is trading above its 200 DMA. The RSI resides at 69.

	LICD IDV	***************************************		SELL				
	USD-JPY	RISK	Entry	Stoploss	Take Profit			
	147.20	0.03%	147.59 - 147.42	148.09	147.01 - 146.69			
The scrip is trading below its 50 DMA. The RSI resides at 35.								

	GBP-USD	MIRION	SELL			
	GDF-03D	RISK	Entry	Stoploss	Take Profit	
	1.2611	0.14%	1.2651 - 1.2631	1.2690	1.2583 - 1.2564	

The scrip is trading above its 200 DMA. The RSI resides at 71.

## **Major Headlines**

### Asia stocks gain as lower bond yields buoy tech; oil sags

Asia-Pacific equities gained on Wednesday as bets firmed for a Peloton Interactive Inc. (NASDAQ:PTON) experienced a peak in interest rates among major central banks globally, as bond vields continued to decline. Japanese government bond yields hovered close to a three-month trough. Meanwhile, crude oil sank to a nearly five-month low, while bullion held steady after dropping back from an all-time high. see more...

### Young Chinese spurn traditional investments in favor of gold

downturn, weakening stocks and currency and low bank Tuesday, paring losses from a recent selloff in spite of data deposit interest rates have left them with dwindling options to save for rainy days in a sputtering economy. The trend underscores heightening uncertainty, see more...

## Peloton shares fall 6.94%, bucking broader NASDAQ uptick

significant stock price decline on Tuesday, closing at \$5.90 per share, which marked a 6.94% drop. This downturn came after yields dipped to the lowest since mid-August as U.S. Treasury the company had seen a two-day streak of positive performance. The fitness equipment and media company's shares are now substantially below their February third peak of \$17.83, reflecting a stark contrast.see more...

## Dollar up after weaker-than-expected jobs data, fueling rate bets Fed

Gold buyers in China are getting younger, as a property market The U.S. dollar was higher against a basket of currencies on Most Asian currencies rose slightly on Wednesday as weak U.S. lowest level since early 2021..see more...

The dollar will loosen its grip on other G10 currencies in 2024, with a dimmer outlook for the currency as the U.S. Federal Reserve was expected to start cutting interest rates next year, a Reuters poll of FX strategists found. Dominating currency markets since mid-2021, the dollar stayed relatively strong for the better part of this year but lost momentum after a few Fed officials made dovish comments last week. see more...

# Asia FX edges past China woes as markets look to less hawkish

labor data spurred continued bets on early interest rate cuts showing that U.S. job openings dropped in October to the by the Federal Reserve, helping investors look past persistent concerns over China's economy see more...

Dollar's dominant grip on FX markets to loosen further

Abbasiand Company (Private) Limited

## **ECONOMIC CALENDAR**



Event	Dates	Time	Currency	Importance	Actual	Forecast	Previous
S&P Global Services PMI (Nov)	5-Dec-23	9:45 AM	USD	High Volatility		50.8	50.6
ISM Non-Manufacturing PMI (Nov)	5-Dec-23	10:00 AM	USD	High Volatility		52	51.8
ISM Non-Manufacturing Prices (Nov)	5-Dec-23	10:00 AM	USD	High Volatility			58.6
JOLTs Job Openings (Oct)	5-Dec-23	10:00 AM	USD	High Volatility		9.350M	9.553M
ADP Nonfarm Employment Change (Nov)	6-Dec-23	8:15 AM	USD	High Volatility		128K	113K
Crude Oil Inventories	6-Dec-23	10:30 AM	USD	High Volatility			1.609M
Initial Jobless Claims	7-Dec-23	8:30 AM	USD	High Volatility		223K	218K
Average Hourly Earnings (MoM) (Nov)	8-Dec-23	8:30 AM	USD	High Volatility		0.3%	0%
Nonfarm Payrolls (Nov)	8-Dec-23	8:30 AM	USD	High Volatility		180K	150K
Unemployment Rate (Nov)	8-Dec-23	8:30 AM	USD	High Volatility		3.9%	4%

Source: Investing.com

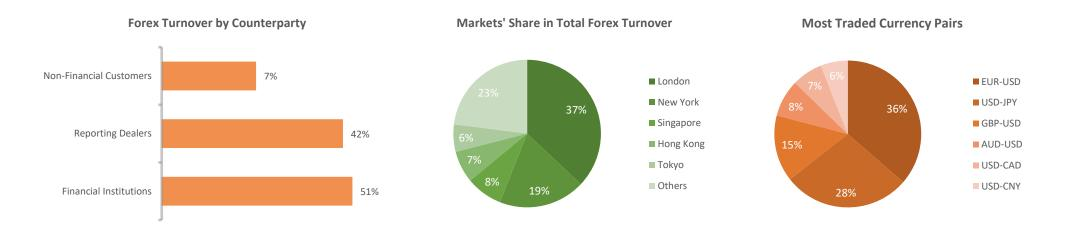
Abbasiand Company (Private) Limited

## **FOREX MARKETS' STATISTICS**





Note: This chart shows the normal forex trading times of all the major forex trading centers across the globe in Pakistan Standard Time.



Sources: ACPL Research, Forexmarkethours, Dailyfx, Ig

Abbasiand Company (Private) Limited 4

## **DISCLAIMER**

This report has been prepared by Abbasi and Company (Private) Limited and is provided for information purposes only. Abbasi and Company (Private) Limited (ACPL) is engaged in brokerage business of commodities futures in Pakistan and to provide the trading/ execution facility on Pakistan Mercantile Exchange (PMEX). There is risk of loss in trading in derivatives (futures). The author, directors and other employees of Abbasi and Company (Private) Limited and its affiliates cannot be held responsible for any loss in trading. Futures; futures on margin carries a high level of risk and may not be suitable for all investors. The high degree of leverage can work against the investor/ traders. Before deciding to invest in Commodity derivatives, you should carefully consider your investment objectives, level of experience, and risk appetite. The possibility exists that you could sustain a loss of some or all of your initial investment and therefore you should not invest money that you cannot afford to lose. You should be aware of all the risks associated with futures trading in commodities and other financial products. We take no responsibility for any loss made in investment on any instruments through us. In any event Abbasi and Company (Private) Limited, its affiliates, agents will not be liable to anyone for any loss made or action taken for investment/ trading. Abbasi and Company (Private) Limited, its affiliates, directors and employees cannot be held responsible for any loss in trading due to any problem in connectivity; failure of system; technical problem in the software or any other reason whatever.

All the reports/ recommendations/ trading calls/ opinions are advisory in nature and contains the opinions of the author, which are not to be construed as investment advices. The author, directors and other employees of Abbasi and Company (Private) Limited and its affiliates cannot be held responsible for the accuracy of the information presented herein or for the results of the positions taken based on the opinion

Derivatives trading involve substantial risk. The valuation of the underlying may fluctuate, and as a result, clients may lose their entire original investment. In no event should the content of this research report be construed as an express or an implied promise, guarantee or implication by, or from, Abbasi and Company (Private) Limited that you will profit or that losses can, or will be, limited in any manner whatsoever. Past results are no indication of future performance. The information provided in this report is intended solely for informative purposes and is obtained from sources believed to be reliable. Information is in no way guaranteed. No guarantee of any kind is implied or possible where projections of future conditions are attempted. Investments in securities market are subject to market risks, read all the related documents carefully before investing.

All rights reserved by Abbasi and Company (Private) Limited. This report or any portion hereof may not be reproduced, distributed, or published by any person for any purpose whatsoever. Nor can it be sent to a third party without prior consent of Abbasi and Company (Private) Limited. Action could be taken for unauthorized reproduction, distribution, or publication.

The research analyst, primarily involved in the preparation of this report, certifies that (1) the views expressed in this report accurately reflect his/her personal views about the subject commodity/index /currency pair and (2) no part of his/her compensation was, is or will be directly or indirectly related to the specific recommendations or views expressed in this report.

### DISCLOSURE

Following exchange rates are used to convert investment and profit values:

- USD/PKR: 284.8
- JPY/PKR: 1.94

To arrive at our Target Price, Abbasi & Company (Private) Limited uses following methods:

- Technical Analysis
- Fundamental Analysis

Furthermore, profit and returns are inclusive of all expenses including PMEX Fee, ACPL Fee & Sales Tax

#### RESEARCH DISSEMINATION POLICY

Abbasi & Company (Private) Limited endeavors to make all reasonable efforts to disseminate research to all eligible clients in a timely manner through either physical or electronic distribution such as email, fax mail etc. Nevertheless, all clients may not receive the material at the same time.

### PREPARED BY

Haroon Abdul Razzaq Phone: (+92) 42 38302028 Ext: 116

Email: haroon@abbasiandcompany.com

### RESEARCH DEPARTMENT

6 - Shadman, Lahore Phone: (+92) 42 38302028; Ext: 116, 117 Email: research@abbasiandcompany.com web: www.abbasiandcompany.com

### **HEAD OFFICE**

6 - Shadman, Lahore
Phone: (+92) 42 38302028
Email: support@abbasiandcompany.com

web: www.abbasiandcompany.com